

# Rooke® VASCULAR BOOT

RookeProducts.com | 800 • 535 • 5865

## Total Heel Off-loading with Natural Warming for **Ultimate Patient Care**

The Original Vascular Boot Used by Surgeons and Wound Care Specialist for 33 Years

#### **Rooke VASCULAR BOOT**



**SCD** Tube cut outs and side port



**Complete Off-loading** with new Comfort+ layer



#### **Indications for Use:**

- PATIENTS ON VASOPRESSORS
- ECMO/IABP
- PREVENTION AND TREATMENT OF HEEL ULCERS
- FOOT DROP PREVENTION
- LOWER EXTREMITY ISCHEMIC WOUNDS & PRESSURE ULCERS

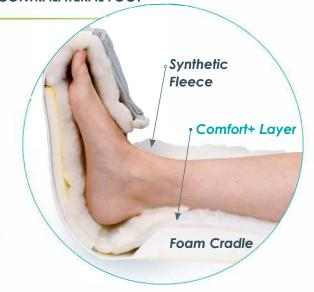
- SPINAL CORD INJURY
- POST-OP OPEN & **ENDO CLI REVASCULARIZATION**
- ARTERIAL THROMBOLYTICS
- THERAPEUTIC HYPOTHERMIA
- POST BKA CONTRALATERAL FOOT

#### **Key Features:**

- TOTAL OFF-LOADING with new complete floating of the heel & Comfort+ layer
- NATURAL WARMING with **Synthetic Fleece** promotes regional distal perfusion
- FOOT DROP PREVENTION with adjustable wings
- ANTI-ROTATION WEDGE included
- IMPACT PROTECTION with padded toebox
- MEETS NPIAP guidelines

#### Ordering Information for the Rooke Vascular Boot

- HFS-102 (one each)
- One size fits most



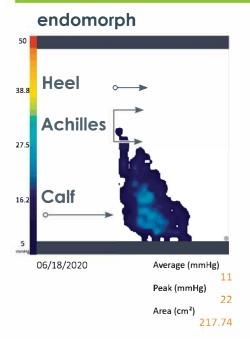
Patented Rooke Boot design offers complete heel off-loading while naturally warming the entire limb

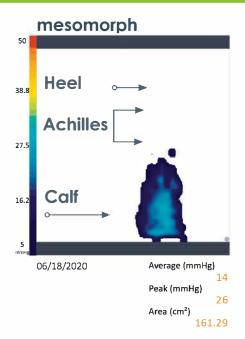
#### **Rooke** | Osborn Medical Corporation

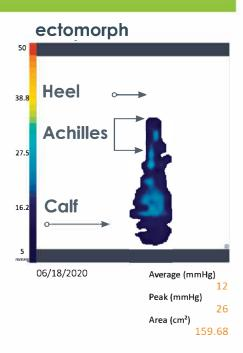
9800 E Easter Ave, Suite 130 Centennial, CO 80112

Call: USADirect: 303 • 223 • 1800 | Toll Free: 1 • 800 • 535 • 5865 Fax: 507 • 932 • 5044

### **Pressure Mapping for 3 Body Types**







Rooke Vascular Boot was worn by ten different individuals, all of varying body types.

The examples of each body type is shown above, demonstrating that the

Rooke Vascular Boot offers complete heel off-loading.

## Clinical Study Highlights

- Wearing a Vascular Boot demonstrated a 5.3 mm/Hg increase in TcpO2. Rooke Thom, et al., Mayo Clinic, Angiology Vol. 381 No. 51 405-406, 1987
- Rooke Boots demonstrated a 40% + increase in regional foot perfusion using ICGA on pts with compromised arterial inflow. The Rooke BKA Protector & Rooke Mitt also showed similar results.
   Charles A. Anderson, MD, FACS, FAPWCA, et al., Wounds Vol. 30, no. 20, 2018
- Out of **50 pts/100 limbs** in the ICU (with an inclusion criterion of a Braden ≤14, a diagnosis of PAD, on vasopressors, a current arterial/pressure ulcer anywhere and an Albumin ≤3), there was a **0% incidence of heel/toe ulcers** for patients that wore Rooke Boots. *Riddle Memorial Hospital White Paper -M. DeSales Foster, MSN, CWOCN, CRNP*
- Diabetic pts. with chronic, non-healing neuropathic ulcers showed a **50% + increase in blood flow** measured by duplex (flow ml/min) at the dorsum of the foot by wearing Rooke Boots. *Elon University White Paper Daryl Lawson, PT, MPT, DSc, Associate Professor, Department of Physical Therapy, Elon University, September 2015*

#### **Rooke** | Osborn Medical Corporation

9800 E Easter Ave, Suite 130 Centennial, CO 80112

Call: USADirect: 303 • 223 • 1800 | Toll Free: 1 • 800 • 535 • 5865 Fax: 507 • 932 • 5044